(FOR LADIES)

(NBA Accredited)

PES MODERN COLLEGE OF PHARMACY

Approved by AICTE, New Delhi (F.No.06/07/MS/PHARMA/2004/047, DTE.Mumbai (2/NGC/2004/342) Government of Maharashtra No. TEM/2004(235/04) TE-1, Pharmacy Council of India (32-347/2012-PCI), Permanently affiliated to Savitribai Phule Pune University, ID No. PU/PN/Pharmacy/200/2004

Prof. Dr. S. N. Dhole M. Pharm., Ph. D. Principal PARENT SOCIETY :- PROGRESSIVE EDUCATION SOCIETY

Prof. Dr. G. R. Ekbote, (M.S., M.N.A.M.S.) Chairman, Business Council P.E. Society, Pune

**1.4.1** Institution obtains feedback on the academic performance and ambience of the institution from various stakeholders, such as Students, Teachers, Employers, Alumni etc. and action taken report on the feedback is made available on institutional website

Feedbacks are collected from different stakeholders like students, faculty, parents, alumnae and employers on academic performance of the college, facilities and curriculum. Online feedback process is preferred through Vm-edulife software. Offline feedbacks are collected from parents, alumnae and employers during their visit to the college. Every feedback is analyzed, communicated to relevant bodies and necessary actions are taken. List of different types of feedback collected, frequency and communication to relevant body is given below.

Sr.	Type of feedback	Stakeholder	Online/	Frequency	Communicated
No.			Offline		to
1	Faculty Feedback	Student	Online	Each Semester	IQAC
2	Facility Feedback	Student, Faculty	Online	Yearly	IQAC
3	Curriculum Feedback	Student, Faculty	Online/	Yearly	Parent
			Offline		University
4	Guest Lecture Feedback	Student	Online	Per lecture	Principal
5	NSS activities Feedback	Student	Online	Yearly	Principal
6	Field Visit	Student	Online	Per Visit	Principal
7	Industrial Training	Student	Online	After completion	Principal
8	Course Exit Survey	Students	Online	Yearly	Principal
9	Cultural Feedback	Student	Online	Yearly	Principal
10	Sports Feedback	Student	Online	Yearly	Principal
11	NPW activities Feedback	Student	Online	Yearly	Principal
12	Safety Audit	Student	Online	Yearly	Principal
13	Induction Program	Student	Online	Yearly	Principal
14	Project Feedback	Student	Online	Yearly	Principal
15	Students' Satisfaction	Student	Online	Yearly	Principal
	Survey				
16	Academic performance	Parents	Offline	At the time of	Principal
	and facility			parent meet	
17	Academic performance,	alumnae	Offline	At the time of	Principal
	curriculum and facility			alumnae meet	
18	Academic performance,	Employers	Offline/On	During visit to the	Principal
	curriculum and facility		line	college	



The details of feedbacks from students, faculty, alumnae and employers on academic performance, curriculum and ambience of college with analysis, action taken and communication to relevant body are hosted on the college web site. The links are provided below. The sample copy of other feedbacks is also provided below.

Sr. No.	Contents	Link to College Website
1	Feedback System 2022-23	https://mcpledu.org/wp-content/uploads/2024/07/Feedback- System-2022-23.pdf
2	Feedback System 2021-22	https://mcpledu.org/wp-content/uploads/2024/07/Feedback- System-2021-22.pdf
3	Feedback System 2020-21	https://mcpledu.org/wp-content/uploads/2024/07/Feedback- System-2020-21.pdf
4	Feedback System 2019-20	https://mcpledu.org/wp-content/uploads/2024/07/Feedback- System-2019-20.pdf
5	Feedback System 2018-19	https://mcpledu.org/wp-content/uploads/2024/07/Feedback- System-2018-19.pdf
6	Alumnae Feedback	https://mcpledu.org/wp-content/uploads/2024/07/Alumnae- feedback.pdf
7	Employer's Feedback	https://mcpledu.org/wp-content/uploads/2024/07/Employers- feedback.pdf
8	Other feedbacks on academ	ic performance of college (Sample Copy)



### PES MODERN COLLEGE OF PHARMACY

(NBA Accredited)

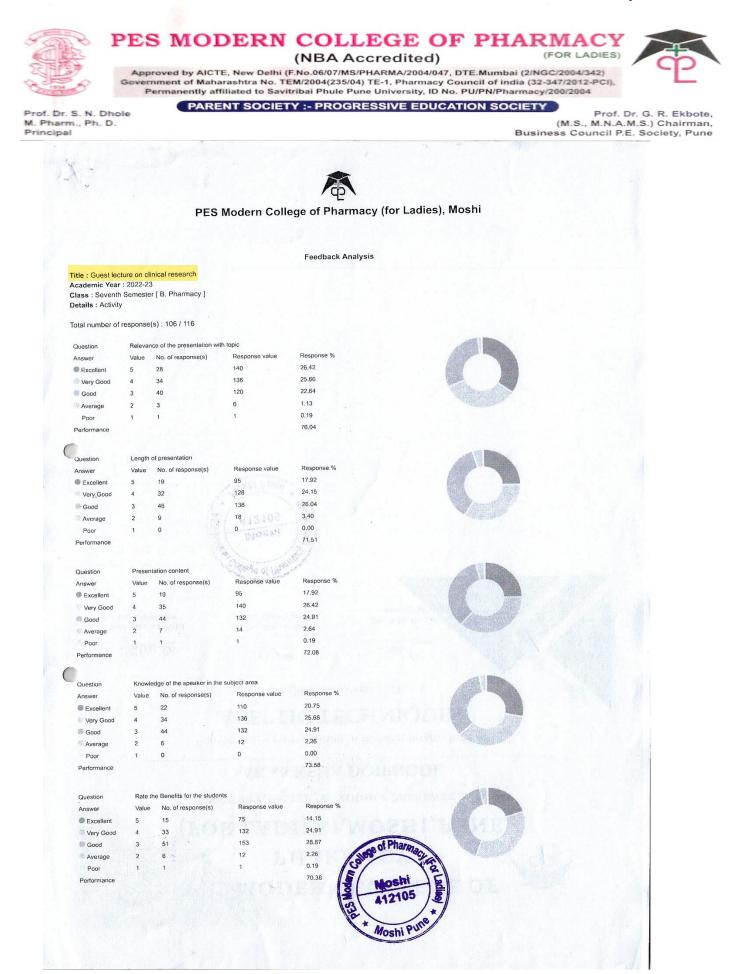
Approved by AICTE, New Delhi (F.No.06/07/MS/PHARMA/2004/047, DTE.Mumbai (2/NGC/2004/342) Government of Maharashtra No. TEM/2004(235/04) TE-1, Pharmacy Council of India (32-347/2012-PCI), Permanently affiliated to Savitribai Phule Pune University, ID No. PU/PN/Pharmacy/200/2004



Prof. Dr. S. N. Dhole M. Pharm., Ph. D. Principal PARENT SOCIETY :- PROGRESSIVE EDUCATION SOCIETY

Prof. Dr. G. R. Ekbote, (M.S., M.N.A.M.S.) Chairman, Business Council P.E. Society, Pune

Other Feedbacks on Academic Performance of College (Sample Copy)





#### PES MODERN COLLEGE OF PHARMACY (FOR LADIES)

(NBA Accredited)

Approved by AICTE, New Delhi (F.No.06/07/MS/PHARMA/2004/047, DTE.Mumbai (2/NGC/2004/342) Government of Maharashtra No. TEM/2004(235/04) TE-1, Pharmacy Council of India (32-347/2012-PCI). Permanently affiliated to Savitribai Phule Pune University, ID No. PU/PN/Pharmacy/200/2004



Prof. Dr. S. N. Dhole M. Pharm., Ph. D. Principal

PARENT SOCIETY :- PROGRESSIVE EDUCATION SOCIETY

Prof. Dr. G. R. Ekbote, (M.S., M.N.A.M.S.) Chairman, Business Council P.E. Society, Pune

0				
Question	Logic	al presentation of content		
Answer	Value		Response value	Response %
Excellent	5	23	115	21.70
Very Good	4	33	132	24,91
Good	3	47	141	26.60
Satisfactory	2	3	6	1.13
Poor	2	0	0	0.00
Performance		U	U	74.34
Question			f principles taught to make	
Answer		No, of response(s)	Response value	Response %
Excellent	5	19	95	17.92
Wery Good	4 :	39	156	29.43
Good	3 4	40	120	22.64
Satisfactory	2 8	3	16	3.02
Poor	1 (	)	0	0.00
Performance				73.02
Question	Overal	arrangement of event		
Answer	Value	No. of response(s)	Response value	Response %
Excellent	5	17	85	16.04
Very Good	4	27	108	20.38
Good	3	50	150	28.30
Average	2	10	20	3.77
Poor	1	2	2	0.38
Performance		2	2	68.87
Performance			and the second	08.07
Question	Profe	ssional leadership, team s	spirit and responsibility	
Answer	Value	No. of response(s)	Response value	Response %
Excellent	5	20	100	18.87
Very Good	4	34	136	25.66
Good	3	45	135	25.47
Satisfactory	2	7	14 200 0	2.64
Poor	1	0	0	0.00
Performance				72.64
0				
Question		ty planning and execution		Response %
Answer	Value	DA CARAGA	Response value	
Excellent	5	19	95 140	17.92
Very Good	4	35		
Good @	3	45	135	25.47
Satisfactory	2	6	12	2.26







0.19

72.26

1



Achieved 72.47 | Scope for improvement 27.53

Remark

(

Poor

Performance

PES MODERN COLLEGE OF PHARMACY (FOR LADIES) (NBA Accredited) Approved by AICTE, New Delhi (F.No.06/07/MS/PHARMA/2004/047, DTE.Mumbai (2/NGC/2004/342) Gov remment of Maharashtra No. TEM/2004(235/04) TE-1, Pharmacy Council of India (32-347/2012-PCI). Permanently affiliated to Savitribai Phule Pune University, ID No. PU/PN/Pharmacy/200/2004 PARENT SOCIETY :- PROGRESSIVE EDUCATION SOCIETY Prof. Dr. S. N. Dhole Prof. Dr. G. R. Ekbote, M. Pharm., Ph. D. Principal (M.S., M.N.A.M.S.) Chairman, Business Council P.E. Society, Pune



PES Modern College of Pharmacy (for Ladies), Moshi

Feedback Analysis

#### Title : NSS Activities

(

(

Academic Year : 2022-23 Class : Eight Semester [ B. Pharmacy ] Details : Activity

Total number of response(s) : 64 / 64

Question	At whic	h level you have understo	ood your society or localit	y?	
Answer	Value	No. of response(s)	Response value	Response %	
Excellent	4	59	236	92.19	
Good	3	3	9	3.52	
Satisfactory	2	2	4	1.56	
Average	1	0	0	0.00	
Performance				97.27	

Juestion	How mu activities		our relations with your com	ons with your community because of NSS		
Answer	Value	No. of response(s)	Response value	Response %		
Excellent	4	58	232	90.63		

Good	3	6	18	7.03	
Satisfactory	2	0	0	0.00	
Average	1	0	0	0.00	
Performance				97.66	

	10 1000			and the state of t
Question	Are NS	S activities help to identify	the problems in the com	
Answer	Value	No. of response(s)	Response value	Response %
Excellent	4	60	240	93.75
Good	3	4	12	4.69
Satisfactory	2	0	0	0.00
Average	1	0	0	0.00
Performance				98.44

How would your rate that NSS clivities help to develop the social and civic Question responsibilities among yourself? Response %


Answer	Value	No. of response(s)	Response value	
Excellent	4	60	240	
Good	3	3	9	
Satisfactory	2	1	2	
Average	1	0	0	
Performance				

At which level do you think that your knowledge will be helpful to solve the problems Question in the community? Value No. of response(s) Response value Response % Answer

Excellent	4	59	236	92.19
@ Good	3	4	12	4.69
Satisfactory	2	1	2	0.78
Average	1	0	0	0.00
Performance				97.66









of Pharmac

Moshi P

93.75 3.52 0.78 0.00 98.05




### PES MODERN COLLEGE OF PHARMACY (FOR LADIES)

(NBA Accredited)

Approved by AICTE, New Delhi (F.No.06/07/MS/PHARMA/2004/047, DTE.Mumbai (2/NGC/2004/342) Government of Maharashtra No. TEM/2004(235/04) TE-1, Pharmacy Council of India (32-347/2012-PCI). Permanently affiliated to Savitribai Phule Pune University, ID No. PU/PN/Pharmacy/200/2004





(

C

Prof. Dr. G. R. Ekbote, (M.S., M.N.A.M.S.) Chairman, Business Council P.E. Society, Pune

Question	How woul	d you rate that, NSS activ ng and sharing of respons	ities help to develop compet ibilities?	ence required for
Answer	Value	No. of response(s)	Response value	Response %
Excellent	4	59	236	92.19
Good	3	4	12	4,69
Good	2	4	2	0.78
Satisfactory	2			
Average	1	0	0	0.00
Performance				97.66
Question	Rate the	ability of NSS activities to	o gain skills in mobilizing cor	
Answer	Value	No. of response(s)	Response value	Response %
Excellent	4	57	228	89.06
Good	3	4	12	4.69
Satisfactory	2	3	6	2.34
Average	1	0	0	0.00
Performance				96.09
Question	A	t which level NSS help to	develop leadership qualities	?
Answer	Va	alue No. of response(s	) Response value	Response %
Excellent	4	60	240	93.75
Good	3	2	6	2.34
Satisfactor	y 2	2	4	1.56
Average	1	0	0	0.00
Performance				97.66
Question		S activities help you to dev calamities?	velop capacities to face eme	rgency situations and
Answer	Value	No. of response(s)	Response value	Response %
Excellent	4	56	224	87.50
Good	3	6	18	7.03
Satisfactory	2	2	4	1.56
Average Performance	1	0	0	0.00 96.09
Performance		auld you rate that NISS on	ake you the practice of main	
	and har		Response value	Response %
Answer	Value	54	216	84.38
Excellent	-	54	15	5.86
<ul> <li>Good</li> <li>Satisfactory</li> </ul>	3	5	10	3.91
Average	1	0	0	0.00
		and the second se	and the second se	94.14









Achieved 97.07 | Scope for improvement 2.93

CONTRACTOR OF

Remark

M. Pharm., Ph. D. Principal

C

Remark

PES MODERN COLLEGE OF PHARMACY (FOR LADIES) (NBA Accredited) Approved by AICTE, New Delhi (F.No.06/07/MS/PHARMA/2004/047, DTE.Mumbai (2/NGC/2004/342) Gov remment of Maharashtra No. TEM/2004(235/04) TE-1, Pharmacy Council of India (32-347/2012-PCI). Permanently affiliated to Savitribai Phule Pune University, ID No. PU/PN/Pharmacy/200/2004 PARENT SOCIETY :- PROGRESSIVE EDUCATION SOCIETY Prof. Dr. S. N. Dhole Prof. Dr. G. R. Ekbote, (M.S., M.N.A.M.S.) Chairman, Business Council P.E. Society, Pune



PES Modern College of Pharmacy (for Ladies), Moshi

Feedback Analysis

### Title : Field visit - Nirvikar Ayurved and Panchkarm

Academic Year : 2022-23 Class : Forth Semester [ B. Pharmacy ] Details : Activity

Total number of response(s) : 36 / 37

Question	Relevance of field visit for knowledge improvement					
Answer	Value	No. of response(s)	Response value	Response %		
Excellent	4	20	80	55.56		
Good	3	16	48	33.33		
Average	2	0	0	0.00		
Poor	1	0	0	0.00		
Borformance				88.89		

Value			
varue	No. of response(s)	Response value	Response
4	23	92	63.89
3	13	39	27.08
2	0	0	0.00
1	0	0	0.00
			90.97
	3	3 13 2 0	3 13 39 2 0 0

Question	Access	to different facilities of inte	erest to you for observation	in
Answer	Value	No. of response(s)	Response value	Response %
Excellent	4	20	80	55.56
Good	3	16	48	33.33
Average	2	0	0	0.00
Poor	1	0	0	0.00
Performance				88.89

Overall	experience of visit		
Value	No. of response(s)	Response value	Response
4	21	84	58.33
3	15	45	31.25
2	0	0	0.00
1	0	0	0.00
			89.58
	Value 4 3	4 21 3 15	Value         No. of response(s)         Response value           4         21         84           3         15         45           2         0         0











Achieved 89.58 | Scope for improvement 10.42

9/

#### PES MODERN COLLEGE OF PHARMACY (FOR LADIES)

#### (NBA Accredited)

Approved by AICTE, New Delhi (F.No.06/07/MS/PHARMA/2004/047, DTE.Mumbai (2/NGC/2004/342) Government of Maharashtra No. TEM/2004(235/04) TE-1, Pharmacy Council of India (32-347/2012-PCI). Permanently affiliated to Savitribai Phule Pune University, ID No. PU/PN/Pharmacy/200/2004



Prof. Dr. S. N. Dhole M. Pharm., Ph. D. Principal

(

(

Prof. Dr. G. R. Ekbote, (M.S., M.N.A.M.S.) Chairman, Business Council P.E. Society, Pune



### PES Modern College of Pharmacy (for Ladies), Moshi

Feedback Analysis

#### Title : Industrial traning

Academic Year : 2022-23 Class : Eight Semester [ B. Pharmacy ] Details : Activity

Total number of response(s) : 113 / 116

Question	Relevan	ce of Industrial training w.r.		
Answer	Value	No. of response(s)	Response value	Response %
Excellent	3	48	144	42.48
Good	2	65	130	38.35
Average	1	0	0	0.00
Performance				80.83
Puestion	Experie	nce of working in the indus	itry	
nswer	Value	No. of response(s)	Response value	Response %
Excellent	3	47	141	41.59
Good	2	65	130	38.35
Average	1	1	1	0.29
Performance				80.24
			un die bedreten effici	ala
Question		o share information and de	Response value	Response %
Answer	Value	No. of response(s)	132	38.94
Excellent	3	44	132	38.94
Good	2	66	3	0.88
Average	1	3	3	78.76
Question		to different facilities of inte		n Response %
Answer	Value	No. of response(s)	Response value	43.36
Excellent	3	49	147	35.99
Good	2	61	122	0.88
Average	1	3	3	80.24
Performance				80.24
Question	Hands	s on training on sophisticat	ed equipment /instrumen	ls
	Value	No. of response(s)	Response value	Response %
Answer			100	49.56
	3	56	168	10100
Answer Excellent	3 2	56 57	168 114	33.63
Excellent Good				
Excellent	2	57	114	33.63
<ul> <li>Excellent</li> <li>Good</li> <li>Average</li> <li>Performance</li> </ul>	2 1	57 0	114 0	33.63 0.00
<ul> <li>Excellent</li> <li>Good</li> <li>Average</li> <li>Performance</li> <li>Question</li> </ul>	2 1 Unde	57 0 erstanding the work culture	114 0	33.63 0.00 83.19
<ul> <li>Excellent</li> <li>Good</li> <li>Average</li> <li>Performance</li> <li>Question</li> <li>Answer</li> </ul>	2 1 Unde Value	57 0 erstanding the work culture e No. of response(s)	114 O	33.63 0.00 83.19
<ul> <li>Excellent</li> <li>Good</li> <li>Average</li> <li>Performance</li> <li>Question</li> <li>Answer</li> <li>Excellent</li> </ul>	2 1 Unde Value 3	57 0 erstanding the work culture e No. of response(s) 53	114 0 Response value	33.63 0.00 83.19 Response %
<ul> <li>Excellent</li> <li>Good</li> <li>Average</li> <li>Performance</li> <li>Question</li> <li>Answer</li> </ul>	2 1 Unde Value	57 0 erstanding the work culture e No. of response(s)	114 0 Response value 159	33.63 0.00 83.19 Response % 46.90









S

ge of Phan

Moshi 412105

Moshi Pune



#### PES MODERN COLLEGE OF PHARMACY (FOR LADIES)

(NBA Accredited)

Approved by AICTE, New Delhi (F.No.06/07/MS/PHARMA/2004/047, DTE.Mumbai (2/NGC/2004/342) Government of Maharashtra No. TEM/2004(235/04) TE-1, Pharmacy Council of India (32-347/2012-PCI), Permanently affiliated to Savitribai Phule Pune University, ID No. PU/PN/Pharmacy/200/2004




Prof. Dr. S. N. Dhole M. Pharm., Ph. D. Principal

PARENT SOCIETY :- PROGRESSIVE EDUCATION SOCIETY

Prof. Dr. G. R. Ekbote, (M.S., M.N.A.M.S.) Chairman, Business Council P.E. Society, Pune

Question	Hospitali	ty of the Industry			1000 March 1
Answer	Value	No. of response(s)	Response value	Response %	AND
Excellent	3	62	186	54.87	
Good	2	51	102	30.09	
Average	1	0	0	0.00	
Performance				84.96	
Performance					
			nstitution had helped me to	ao through the	
Question	The overall an Industrial train	cademic learning in the in hing with confidence	istitution had helped me to	go unsegn me	
		b. of response(s)	Response value	Response %	
	3 11		339	100.00	
	2 0		0	0.00	and the second se
Good			0	0.00	
Average	1 0			100.00	
Performance					
				in the second	and the second
Question	The training	attended had helped me	well to work in the Industry	In terms of	1500
		skills and techniques? o. of response(s)	Response value	Response %	
Answer			141	41.59	
Excellent	3 4		132	38.94	States -
Good		6	0	0.00	
Average	1 0			80.53	and a second
Performance					
Question	Traini	ng has generated more i	nterest in the curriculum	A STREET AND A STREET	
Answer	Value	No. of response(s)	Response value	Response %	
Excellent	3	113	339	100.00	
Good	2	0	0	0.00	
Average	1	0	0	0.00	Contraction of the second
Performanc	e			100.00	
T CHOILE					
		you learnt to follow GLF	and GMP?		
Question			Response value	Response %	
Answer	Value	113	113	100.00	
Yes	1	0	0	0.00	
No No	0			100.00	
Performan	ce				
Question	Does	it increase your employ	ability and interpersonal sk	ills?	
Answer	Valu	<ul> <li>No. of response(s)</li> </ul>	Response value	Response %	
Yes	1	113	113	100.00	
No	0	0	0	0.00	
Performar				100.00	
					THE REAL PROPERTY OF
		in learnt to solve technic	cal problem encountered d	uring training ?	
Question			Response value	Response %	
Answer	Value	No. of response(s)	113	100.00	
Yes	1	113	0	0.00	Sandon Auf Cal
🍄 No	0	0		100.00	
Performa	ince				
				Moshi 412105	
				college of Phara	
				15 28	State and the state of the
				3	A
				ž Moshi 2	
			1 N	S 412105	P

oshi pune



(

PES MODERN COLLEGE OF PHARMACY (FOR LADIES)


(NBA Accredited)

Approved by AICTE, New Delhi (F.No.06/07/MS/PHARMA/2004/047, DTE.Mumbai (2/NGC/2004/342) Government of Maharashtra No. TEM/2004(235/04) TE-1, Pharmacy Council of India (32-347/2012-PCI). Permanently affiliated to Savitribai Phule Pune University, ID No. PU/PN/Pharmacy/200/2004



PARENT SOCIETY :- PROGRESSIVE EDUCATION SOCIETY

Prof. Dr. G. R. Ekbote, (M.S., M.N.A.M.S.) Chairman, Business Council P.E. Society, Pune



Achieved 88.50 | Scope for improvement 11.50





#### PES MODERN COLLEGE OF PHARMACY (FOR LADIES)

#### (NBA Accredited)

Approved by AICTE, New Delhi (F.No.06/07/MS/PHARMA/2004/047, DTE.Mumbai (2/NGC/2004/342) Government of Maharashtra No. TEM/2004(235/04) TE-1, Pharmacy Council of India (32-347/2012-PCI). Permanently affiliated to Savitribai Phule Pune University, ID No. PU/PN/Pharmacy/200/2004



Prof. Dr. S. N. Dhole M. Pharm., Ph. D. Principal

(

Prof. Dr. G. R. Ekbote, (M.S., M.N.A.M.S.) Chairman, Business Council P.E. Society, Pune



#### PES Modern College of Pharmacy (for Ladies), Moshi

### Feedback Analysis

Title : COURSE EXIT FEEDBACK Academic Year : 2021-22 Class : EIGHTH SEMESTER [ B. Pharmacy ] Details : Activity

Total number of response(s) : 70 / 70

Question	How do	you feel that your knowled	dge or skills are improved t	through the program?
Answer	Value	No. of response(s)	Response value	Response %
Excellent	4	63	252	91.30
Good	3	6	18	6.52
Satisfactory	2	0	0	0.00
Average	1	0	0	0.00
Performance				97.83

luestion	The pro	ogram curriculum rich and	carrier oriented	
Answer	Value	No. of response(s)	Response value	Response %
Excellent	4	60	240	86.96
Good Good	3	9	27	9.78
Satisfactory	2	0	0	0.00
Average	1	0	0	0.00
Performance				96.74
				4.
Question	The pro	gram stimulating and chal	lenging	
Answer	Value	No. of response(s)	Response value	Response %
Excellent	4	58	232	84.06
Good	3	11	33	11.96
Satisfactory	2	0	0	0.00
Average	1	0	0	0.00
Performance				96.01

Question	How wo	ould you rate classroom res ege?	ources, Library, Computer	facility, sport facility in
nswer	Value	No. of response(s)	Response value	Response %
Excellent	4	58	232	84.06
Good	3	11	33	11.96
Satisfactory	2	0	0	0.00
Average	1	0	0	0.00
Performance				96.01


Question The faculty had up to date knowledge, skill, and enthusiasm for professional development of students Answei Value No. of response(s) Response value Response %

Excellent	4	59	236
Good	3	10	30
Satisfactory	2	0	0
Average	1	0	0
Performance			













85.51 10.87 0.00

0.00

96.38



#### PES MODERN COLLEGE OF PHARMACY (FOR LADIES)

(NBA Accredited)

Approved by AICTE, New Delhi (F.No.06/07/MS/PHARMA/2004/047, DTE.Mumbai (2/NGC/2004/342) Government of Maharashtra No. TEM/2004(235/04) TE-1, Pharmacy Council of India (32-347/2012-PCI). Permanently affiliated to Savitribai Phule Pune University, ID No. PU/PN/Pharmacy/200/2004

PARENT SOCIETY :- PROGRESSIVE EDUCATION SOCIETY



Prof. Dr. S. N. Dhole M. Pharm., Ph. D. Principal

Prof. Dr. G. R. Ekbote, (M.S., M.N.A.M.S.) Chairman, Business Council P.E. Society, Pune

1				
Question	NS	S/NPW helped for your pers	sonal and social developm	nent
Answer	Valu		Response value	Response %
Excellent	4	50	200	72.46
Good	3	19	57	20.65
Satisfactor		0	0	0.00
Average	1	0	0	0.00
Performance				93.12
Question		ould you rate opportunity to		
Answer	Value	No. of response(s)	Response value	Response %
Excellent	4	51	204	73.91
Good	3	18	54	19.57
Satisfactor		0	0	0.00
Average	1	0	0	0.00
Performance				93.48
Question	Built of	team spirit and leadership	qualities during extra-curri	icular activities
Answer	Value	No. of response(s)	Response value	Response %
Excellent	4	58	232	84.06
Good	3	11	33	11.96
Satisfactory	2	0	0	0.00
Average	1	0	0	0.00
arformance				96.01
Question	Conside	eration of environmental sus	stainability during extra-cu	rricular activities
Answer	Value	No. of response(s)	Response value	Response %
Excellent	4	67	268	97.10
Good	3	2	6	2.17
Satisfactory		0	0	0.00
Average	1	0	0	0.00
Performance				99.28
-			i Assin en	1. S. 1.
Question		ricular activities planning as	and the second second second second	
Answer	Value	No. of response(s)	Response value	Response %
Excellent	4	61	244	88.41
Good	3	8	24	8.70
Satisfactory		0	0	0.00
Average	1	0	0	0.00
Performance				97.10
Question		of social and Ethical values	during planning and exec	ution of cocurricul
	activities			
Answer	Value	No. of response(s)	Response value	Response %
Excellent	4	59	236	85.51
Good	3	10	30	10.87
Carlo	2	0	0	0.00
Satisfactory	3.0			
<ul> <li>Satisfactory</li> <li>Average</li> </ul>	1	0	0	0.00
Average	1	0	0	
	1	0	0	0.00 96.38
Average Performance				96.38
Average Performance Question	Rele	evance of Industrial training/	industrial visit with curricu	96.38 Ilum
<ul> <li>Average</li> <li>Performance</li> <li>Question</li> <li>Answer</li> </ul>	Rele Valu	wance of Industrial training/ e No. of response(s)	industrial visit with curricu Response value	96.38 Ilum Response %
Average Performance Question Answer Excellent	Rele Valu 4	e No. of response(s) 51	industrial visit with curricu Response value 204	96.38 Ilum Response % 73.91
Average Performance Question Answer Excellent Good	Rele Valu 4 3	evance of Industrial training e No. of response(s) 51 18	industrial visit with curricu Response value 204 54	96.38 Ilum Response % 73.91 19.57
<ul> <li>Average</li> <li>Performance</li> <li>Question</li> <li>Answer</li> <li>Excellent</li> <li>Good</li> <li>Satisfactory</li> </ul>	Rele Valu 4 3 7 2	wance of Industrial training/ e No. of response(s) 51 18 0	industrial visit with curricu Response value 204 54 0	96.38 Ilum Response % 73.91 19.57 0.00
Average Performance Question Answer Excellent Good	Rele Valu 4 3	evance of Industrial training e No. of response(s) 51 18	industrial visit with curricu Response value 204 54	96.38 Ilum Response % 73.91 19.57





PESI



#### PES MODERN COLLEGE OF PHARMACY (FOR LADIES)

(NBA Accredited)

Approved by AICTE, New Delhi (F.No.06/07/MS/PHARMA/2004/047, DTE.Mumbai (2/NGC/2004/342) Government of Maharashtra No. TEM/2004(235/04) TE-1, Pharmacy Council of India (32-347/2012-PCI), Permanently affiliated to Savitribai Phule Pune University, ID No. PU/PN/Pharmacy/200/2004

PARENT SOCIETY :- PROGRESSIVE EDUCATION SOCIETY

Prof. Dr. S. N. Dhole M. Pharm., Ph. D. Principal

Prof. Dr. G. R. Ekbote, (M.S., M.N.A.M.S.) Chairman, Business Council P.E. Society, Pune

Question	Fv	perience of wor	king in the industry during industria	I training
Answer	Va		sponse(s) Response valu	
Excellent		67	268	97.10
Good	3	2	6	2.17
		0	0	0.00
Satisfactoria	iry 2		0	0.00
Average		0	U	
Performanc	9			99.28
Question		inity to learn op al training	erations of sophisticated equipmer	its/instruments during
Answer	Value	No. of respo	nse(s) Response value	Response %
Excellent	4	68	272	98.55
Good	3	1	3	1.09
0	2	0	0	0.00
Satisfactory	1			
Average	1	0	0	0.00
Performanc	e			99.64
Question			trial visit increases your leadership	o, employability and
		sonal skills		
Answer	Value	No. of respo	nse(s) Response value	Response %
Excellen	4	43	172	62.32
Good	3	26	78	28.26
	2	0	0	0.00
Satisfactor			120	0.00
Average	1	0	0	0.00
Performanc	e			90.58
			10 m	
Question	· .	earning of GLP	and GMP during industrial training	
Answer			response(s) Response val	
Excellen			228	82.61
Good			36	13.04
			0	0.00
Satisfact	ory 2		0	0.00
Average Performance		v		95.65
renormand	~			
0	<b>T</b>		a of skill douglooment means	want to amployment needs
Question	The le	No. of respo	s of skill development program reli onse(s) Response value	Response %
Answer				
Excellent		49	196	71.01
Good	3	20	60	21.74
Satisfac	lory 2	0	0	0.00
Average	1	0	0	0.00
Performance	e			92.75
Juestion	ть	is program ipen	ease your employability/entreprene	eurship skills
Question				
Answer				
Exceller		67	268	97.10
Good	3	2	6	2.17
Satisfac	tory 2	0	0	0.00
Average	1	0	0	0.00
Performan	ce			99.28
Question		Placement assi	stance in the college	
Answer			response(s) Response va	lue Response %
Exceller		4 61	244	
Good		3 8	24	8.70
			0	0.00
Satisfac		2 0		0.00
Average		1 0	0	0.00
Performan	ce			97.10
				88.41 8.70 0.00 97.10
				Z
				Han
				122
				100



#### PES MODERN COLLEGE OF PHARMACY (FOR LADIES)

(NBA Accredited)

Approved by AICTE, New Delhi (F.No.06/07/MS/PHARMA/2004/047, DTE.Mumbai (2/NGC/2004/342) Government of Maharashtra No. TEM/2004(235/04) TE-1, Pharmacy Council of India (32-347/2012-PCI). Permanently affiliated to Savitribai Phule Pune University, ID No. PU/PN/Pharmacy/200/2004





Prof. Dr. S. N. Dhole M. Pharm., Ph. D. Principal

PARENT SOCIETY :- PROGRESSIVE EDUCATION SOCIETY

Prof. Dr. G. R. Ekbote, (M.S., M.N.A.M.S.) Chairman, Business Council P.E. Society, Pune

Reputa	tion of college in society		
Value	No. of response(s)	Response value	Response %
4	68	272	98.55
3	1	3	1.09
2	0	0	0.00
1	0	0	0.00
			99.64
Overall	experience about the col	lege	
Value	No. of response(s)	Response value	Response %
4	68	272	98.55
3	1	3	1.09
2	0	D	0.00
1	0	0	0.00
	Value 4 3 2 1 Value 4 3	4 68 3 1 2 0 1 0 Coveral experience about the coll Value No. of response(s) 4 68 3 1 2 0	ValueNo. of response(s)Response value458272313200100





Remark

Performance

C

(

Achieved 96.45 | Scope for improvement 3.55

Enter remark for this feedback.

99.64

ot P

osh 412105

shi pus




### PES MODERN COLLEGE OF PHARMACY (FOR LADIES)

### (NBA Accredited)

Approved by AICTE, New Delhi (F.No.06/07/MS/PHARMA/2004/047, DTE.Mumbai (2/NGC/2004/342) Government of Maharashtra No. TEM/2004(235/04) TE-1, Pharmacy Council of India (32-347/2012-PCI). Permanently affiliated to Savitribai Phule Pune University, ID No. PU/PN/Pharmacy/200/2004





.

Prof. Dr. G. R. Ekbote, (M.S., M.N.A.M.S.) Chairman, Business Council P.E. Society, Pune



#### PES Modern College of Pharmacy (for Ladies), Moshi

#### Feedback Analysis

#### Title : CULTURAL FACILITIES AND ACTIVITIES Academic Year : 2018-19

Class : Eight Semester [ B. Pharmacy ] Details : Activity

Total number of response(s) : 50 / 50

Ausser         Infrastructure and locifies foculture events         Response %         Respo						
Excellent       3       28       64       56.00         Good       2       19       38       25.33         Performance       3       3       3       3         Performance       2       24       83.33         Performance       3       24       72       48.00         Consumer       3       24       72       48.00         Consumer       3       24       48       50.00         Performance       1       2       2       1.33         Outsion       Inculcition of Isam spint and leadership       Response %       650.00         Costion       Inculcition of Isam spint and leadership       Response %       650.00         Costion       Unreling and nutruing latents       83.33       200         Performance       2       2       75       52.00         Costion       Opportunity to get professonally connected       Response %       62.00         Performance       2       2	Question	Infrastr	ucture and facilities for cu	ltural events		
Excellent       3       29       64       56.00         Good       2       19       38       25.33         Performance       3       3       2.00         Performance       3       24       83.33         Performance       3       24       72       48.00         Conserver       Value       No. of response(n)       Response value       Response %         Conserver       3       24       48       32.00         Average       1       2       2       1.33         Performance       inculcation of team spint and leadership       Response %       66.00         Average       1       2       2       1.33         Performance       Value       No. of response(n)       Response %         Coestion       inculcation of team spint and leadership       Response %         Average       1       3       3       2.00         Outsion       Unreeling and hutfundig telents       Response %       52.00       62.00         Average       1       3       26       78       52.00       62.00         Average       1       3       26       78       52.00       62.00	Answer	Value	No. of response(s)	Response value	Response %	
Average       1       3       3       2.00         Performance       Coduction and motivation for cultural activities       Response %       83.3         Overage       3       24       72       46.00         - God       3       24       72       46.00         - Average       1       2       2       1.33         Performance       1       2       2       1.33         Performance       1       2       2       1.33         Ouestion       Induction of learn spint and leadership       Response %       60.00         Average       1       3       24       60.00         God       2       19       38       25.33         - Average       1       3       3       2.00         Performance       2       19       3       2.00         Performance       3       3       2.00       62.00         - Average       1       3       3       2.00         - Average       1       3       3       2.00         - Scolein       3       2       2.00       62.00         - God       2       20       4       28.00 <td>Excellent</td> <td>3</td> <td></td> <td>84</td> <td></td> <td></td>	Excellent	3		84		
Average       1       3       3       2.00         Performance       Coduction and motivation for cultural activities       Response %       83.3         Overage       3       24       72       46.00         - God       3       24       72       46.00         - Average       1       2       2       1.33         Performance       1       2       2       1.33         Performance       1       2       2       1.33         Ouestion       Induction of learn spint and leadership       Response %       60.00         Average       1       3       24       60.00         God       2       19       38       25.33         - Average       1       3       3       2.00         Performance       2       19       3       2.00         Performance       3       3       2.00       62.00         - Average       1       3       3       2.00         - Average       1       3       3       2.00         - Scolein       3       2       2.00       62.00         - God       2       20       4       28.00 <td>Good</td> <td>2</td> <td>19</td> <td>38</td> <td>25.33</td> <td></td>	Good	2	19	38	25.33	
Partormance       53.3         Image: Conduction and medivation for cultural activities       Response %         Image: Conduction and medivation for cultural activities       Response %         Image: Conduction and medivation for cultural activities       Response %         Image: Conduction and medivation for cultural activities       Response %         Image: Conduction and medivation for cultural activities       Response %         Image: Conduction and medivation for cultural activities       Response %         Image: Conduction activities       Response value       Response %         Image: Conde       2       20		1	3	3	2.00	
Nestor         Conduction and motivation for cultural activities         Response viale         Response via					83.33	A STATE OF STATE
Virtual         Value         No. of response(s)         Response value         Response %           Cod         2         24         48.00         30.00           Average         1         2         2         1.33           Performance         Incutation of team spint and leadership         Incutation of response value         Response %           Asswer         Value         No. of response(s)         Response value         Response %           Code         2         19         39         26.33           Asswer         Value         No. of response(s)         Response value         Response %           Code         2         19         39         26.33           Average         1         3         26         76         52.00           Code         2         21         42         28.00         20.0           Average         1         3         26         78         52.00         20.0           Average         1         3         26         78         52.00         20.0         20.0           Average         1         3         26         78         52.00         20.0         20.0           Average         1 </td <td></td> <td></td> <td></td> <td></td> <td></td> <td></td>						
Virtual         Value         No. of response(s)         Response value         Response %           Cod         2         24         48.00         30.00           Average         1         2         2         1.33           Performance         Incutation of team spint and leadership         Incutation of response value         Response %           Asswer         Value         No. of response(s)         Response value         Response %           Code         2         19         39         26.33           Asswer         Value         No. of response(s)         Response value         Response %           Code         2         19         39         26.33           Average         1         3         26         76         52.00           Code         2         21         42         28.00         20.0           Average         1         3         26         78         52.00         20.0           Average         1         3         26         78         52.00         20.0         20.0           Average         1         3         26         78         52.00         20.0         20.0           Average         1 </td <td></td> <td></td> <td></td> <td></td> <td></td> <td></td>						
$ \begin{array}{c c c c c c c c c c c c c c c c c c c $	1					
• Good         • Average         • 1         • 2         • 4         • Average         • 1         • 2         • 2         • 1         • 2         • 2         • 1         • 2         • 2         • 1         • 2         • 2         • 1         • 2         • 2         • 1         • 2         • 2         • 1         • 2         • 2         • 1         • 2         • 2         • 1         • 2         • 2         • 3         • 3         • 3						
• Average       1       2       2       1.33         Performance       1       2       2       1.33         Question       Inculcation of team spirit and leadership       Kesponse value       Response value       Scool         Good       2       19       38       25.33       Addition of team spirit and leadership       Inculcation of team spirit and leadership       Inculcation of team spirit and leadership         Maxee       1       3       3       25.33       Addition of team spirit and leadership       Inculcation of team spirit and leadership         Good       2       19       38       25.33       Inculcation of team spirit and leadership       Inculcation of team spirit and leadership       Inculcation of team spirit and leadership         Maxeer       No. for teaponse(s)       Response value       Response value </td <td></td> <td></td> <td></td> <td></td> <td></td> <td></td>						
Performance     B1.33       Question     nouclastion of team spirit and leadership     Response value     Response value <td>Good</td> <td>2</td> <td></td> <td></td> <td>32.00</td> <td></td>	Good	2			32.00	
Question       Inculcation of team spirit and leadership         Answer       Value       No. of response (s)       Response Value       Response Value         Bocol       2       19       3       2.5.33         Average       1       3       2.6       3.3.3         Outestion       Unveiling and nuturing talents       Response Value       Response Value <td>Average</td> <td>1</td> <td>2</td> <td>2</td> <td>1.33</td> <td></td>	Average	1	2	2	1.33	
AnswerValueNo. of response(s)Response valueResponse % $\blacksquare$ Coolent3284456.00 $\blacksquare$ Coolent133825.33 $\blacksquare$ Coolent33200Performance83.33CuestionValueNo. of response(s)Response valueResponse % $\blacksquare$ Coolent326 $\blacksquare$ Coolent326 $\blacksquare$ Coolent326 $\blacksquare$ Coolent326 $\blacksquare$ Coolent33 $\blacksquare$ Coolent3 $\blacksquare$ Coolent326 $\blacksquare$ Coolent326 $\blacksquare$ Coolent33 $\blacksquare$ Coolent3 $\blacksquare$ Coolent2 $\blacksquare$ Coolent3 $\blacksquare$ Coolent2 $\blacksquare$ Coolent3 $\blacksquare$ Coolent2 $\blacksquare$ Coolent2 $\blacksquare$ Coolent3 $\blacksquare$ Coolent2 $\blacksquare$ Coolent4 $\blacksquare$ Coolent $\blacksquare$ Coolent3 $\blacksquare$ Coolent2 $\blacksquare$ Coolent3 $\blacksquare$ Coolent2 $\blacksquare$ Coolent3 $\blacksquare$ Coolent $\blacksquare$ Coole	Performance				81.33	
AnswerValueNo. of response(s)Response valueResponse % $\blacksquare$ Coolent3284456.00 $\blacksquare$ Coolent133825.33 $\blacksquare$ Coolent33200Performance83.33CuestionValueNo. of response(s)Response valueResponse % $\blacksquare$ Coolent326 $\blacksquare$ Coolent326 $\blacksquare$ Coolent326 $\blacksquare$ Coolent326 $\blacksquare$ Coolent33 $\blacksquare$ Coolent3 $\blacksquare$ Coolent326 $\blacksquare$ Coolent326 $\blacksquare$ Coolent33 $\blacksquare$ Coolent3 $\blacksquare$ Coolent2 $\blacksquare$ Coolent3 $\blacksquare$ Coolent2 $\blacksquare$ Coolent3 $\blacksquare$ Coolent2 $\blacksquare$ Coolent2 $\blacksquare$ Coolent3 $\blacksquare$ Coolent2 $\blacksquare$ Coolent4 $\blacksquare$ Coolent $\blacksquare$ Coolent3 $\blacksquare$ Coolent2 $\blacksquare$ Coolent3 $\blacksquare$ Coolent2 $\blacksquare$ Coolent3 $\blacksquare$ Coolent $\blacksquare$ Coole						
AnswerValueNo. of response(s)Response valueResponse % $\blacksquare$ Coolent3284456.00 $\blacksquare$ Coolent133825.33 $\blacksquare$ Coolent33200Performance83.33CuestionValueNo. of response(s)Response valueResponse % $\blacksquare$ Coolent326 $\blacksquare$ Coolent326 $\blacksquare$ Coolent326 $\blacksquare$ Coolent326 $\blacksquare$ Coolent33 $\blacksquare$ Coolent3 $\blacksquare$ Coolent326 $\blacksquare$ Coolent326 $\blacksquare$ Coolent33 $\blacksquare$ Coolent3 $\blacksquare$ Coolent2 $\blacksquare$ Coolent3 $\blacksquare$ Coolent2 $\blacksquare$ Coolent3 $\blacksquare$ Coolent2 $\blacksquare$ Coolent2 $\blacksquare$ Coolent3 $\blacksquare$ Coolent2 $\blacksquare$ Coolent4 $\blacksquare$ Coolent $\blacksquare$ Coolent3 $\blacksquare$ Coolent2 $\blacksquare$ Coolent3 $\blacksquare$ Coolent2 $\blacksquare$ Coolent3 $\blacksquare$ Coolent $\blacksquare$ Coole	Question	Inculca	lion of team spirit and lea	dership		
• Excellent       3       28       84       56.00         • Good       2       19       38       25.33         • Average       1       3       3       2.00         Performance       83.33       83.33       3.00         Ouestion       Unveiling and nuturing talents       88.33       88.33         Assver       Value       No. of response(s)       Response value       Response %         • Excellent       3       26       78       52.00         • Good       2       21       42       28.00         • excellent       3       26       78       52.00         • Good       2       21       42       28.00         • excellent       3       26       78       52.00         • excellent       3       2       26.67					Response %	
<ul> <li>Good</li> <li>2</li> <li>19</li> <li>39</li> <li>2.00</li> </ul> Average         1         3         3         2.00           Performance         3.33         3.33         3.33           Ouestion         Onveiling and nuturing talents         8.333           Cuestion         Onveiling and nuturing talents         8.300           Average         1         3         68ponse value         Response %           Good         2         21         42         28.00           Average         1         3         3         2.00           Average         1         3         3         2.00           Average         1         0         0.01 response value         Response %           Average         1         0.01 response value         Response %           Good         2         20         40         2.67           Average         1         4         2.67           Performance         Inculcation of social and ethical value         Response value         Response %           Excellent         3         2.7         81         54.00           Good         2         2.0			and the second			
• Average       1       3       3       2.00         Performance       83.33         Ouestion       Unveiling and nurturing tailents         Answer       Value       No.01 response(s)       Response value       Response %         Excellent       3       26       78       2.00         Average       1       3       26       2.00         Average       1       3       2.0       82.00         Average       1       3       2.0       82.00         Cuestion       Opporturity get professionally council       82.00       82.00         Cuestion       Opporturity get professionally council       82.00       82.00         Average       1       2.61       78.63       52.00         Good       2       2.00       40       2.67         Average       1       4       2.67       81.33         Cuestion       Inculatori of response(s)       Response value       Response %         Average       1       3       27       81.00         Good       2       20       40       2.67         Average       1       3       21       2.00         Average						
Performance       33.3         Question       Unveiling and nuturing talents         Answer       Value       No. of response(s)       Response value       Response %         © Good       2       21       42       28.00         Average       1       3       3       2.00         Average       No. of response(s)       Response value       Response %       2.00         Question       Oportunity to get professionally context       Response value       Response %       2.00         Question       Oportunity to get professionally context       Response value       Response %       2.00         Question       No. of response(s)       Response value       Response %       2.00         Question       No. of response(s)       Response value       Response %       2.00         © Good       2       20       40       2.67       2.67         Performance       Italication of social and ethical value       Response %       3.133       3.133         Question       Inculcation of social and ethical value       Response %       9.00       9.00       9.00         Question       Inculcation of social and ethical value       Response %       9.00       9.00       9.00       9.00						
Question       Unveiling and nurfuring talents         Answer       Value       No. of response(s)       Response value       Response %         Cood       2       21       42       28.00         Average       1       3       3       2.00         Average       1       3       3       2.00         Average       1       3       3       2.00         Cuestion       Oportunity to get professionally connected       Response %       Response %         Average       3       26       78       52.00         Good       2       20       40       2.667         Average       1       4       2.67       81.33         Cuestion       nouclaction of social and ethical value       Response %       82.00         Average       1       4       2.67       81.33         Cuestion       nouclation of social and ethical value       Response %       82.00         Good       2       20       40       2.67         Average       1       3       27       81       54.00         Good       2       20       40       26.67       26.67         Average       1       <				3		
AnswerValueNo. of response(s)Response valueResponse %• Excellent3267852.00• Good2214228.00• Average1332.00• Performance82.00OuestionOporturity to get professionally contractResponse %82.00• Excellent3267852.00• Excellent3267852.00• Good22082.0080.01• Excellent3267852.00• Good2204026.67• Average142.67• Average142.67• Average32781.0• Average327• Good220• Average13• Coded23• Coded2• Average1• Average1• Scold3• Coded2• Average1• Average1• Average1• Average1• Average1• Average1• Coded2• Average1• Average1• Average2• Average2• Other Average3• Other Average3• Other Average3• Average1• Average3• A	Performance				03.33	
AnswerValueNo. of response(s)Response valueResponse %• Excellent3267852.00• Good2214228.00• Average1332.00• Performance82.00OuestionOporturity to get professionally contractResponse %82.00• Excellent3267852.00• Excellent3267852.00• Good22082.0080.01• Excellent3267852.00• Good2204026.67• Average142.67• Average142.67• Average32781.0• Average327• Good220• Average13• Coded23• Coded2• Average1• Average1• Scold3• Coded2• Average1• Average1• Average1• Average1• Average1• Average1• Coded2• Average1• Average1• Average2• Average2• Other Average3• Other Average3• Other Average3• Average1• Average3• A						
• Excellent       3       26       78       52.00         • Good       2       21       42       28.00         • Average       1       3       3       2.00         • Average       1       3       3       2.00         • Good       2       21       42       28.00         • Average       1       3       3       2.00         Ouestion       Opporturity to get professionally council       Response value       Response %         • Excellent       3       26       78       52.00         • Good       2       20       40       26.67         • Average       1       4       2.67         • Average       1       4       2.67         Performance       -       81.33         • Average       3       27       81       54.00         • Good       2       20       40       26.67         • Average       1       3       27       81       54.00         • Good       2       20       40       2.67         • Average       1       3       2.00       32.67         • Average       1       3	Question	Unveilin	ng and nurturing talents			
• Excellent       3       26       78       52.00         • Good       2       21       42       28.00         • Average       1       3       3       2.00         • Average       1       3       3       2.00         • Good       2       21       42       28.00         • Average       1       3       3       2.00         Ouestion       Opporturity to get professionally council       Response value       Response %         • Excellent       3       26       78       52.00         • Good       2       20       40       26.67         • Average       1       4       2.67         • Average       1       4       2.67         Performance       -       81.33         • Average       3       27       81       54.00         • Good       2       20       40       26.67         • Average       1       3       27       81       54.00         • Good       2       20       40       2.67         • Average       1       3       2.00       32.67         • Average       1       3	Answer	Value	No. of response(s)	Response value	Response %	
Average       1       3       3       2.00         B2.00       82.00         Cuestion       Oporturity to get professionality connected       Response %         Answer       Value       No. of response(s)       Response value       Response %         Good       2       20       40       26.67         Average       1       4       2.67         Performance       -       -       81.33         Cuestion       Inculcation of social and ethical value       Response %         Asswer       Value       No. of response(s)       Response value         Answer       Value       No. of response(s)       Response value         Answer       Value       No. of response(s)       Response value         Answer       Value       No. of response(s)       Response value         Excellent       3       27       81       54.00         Good       2       20       40       26.67         Average       1       3       3       200         Average       1       3       27       81       54.00         Average       1       3       3       200         Average       1	Excellent	3		78		
Performance     B2.00       Question     Opportunity to get professionally connected     Response value     Response %       Answer     Value     No. of response(s)     Response value     Response %       Good     2     20     40     2.67       Average     1     4     4     2.67       Performance     Insulation of social and ethical value     Response %       Question     Inculcation of social and ethical value     Response value     Response %       Average     1     3     27     81       Average     1     3     27     81       Good     2     20     40     2.667       Average     1     3     27     81       Average     1     3     20     20       Average     1     3     20     20       Average     1     3     20       Performance     Value     No. of response (No. No. No. No. No. No. No. No. No. No.	Good	2			28.00	
Performance       B2.00         Question       Opportulity to get professionality connected       Response value       Response %         Answer       Value       No. of response(s)       Response value       Response %         Good       2       20       40       26.67         Average       1       4       4       2.67         Performance       Value       No. of response(s)       Response value       Response %         Question       Inculcation of social and ethical value       Response value       Response %         Average       3       27       81       54.00         Good       2       20       40       26.67         Average       1       3       27       81       54.00         Good       2       20       40       26.67         Average       1       3       27       81       54.00         Good       2       20       40       26.67       20	Average	1	3	3	2.00	
Question       Opportunity to get professionally connected         Answer       Value       No. of response(s)       Response value       Response %         • Excellent       3       26       78       52.00         • Good       2       20       40       26.67         • Average       1       4       2.67         Performance       .       .       .       .         Question       Inculcation of social and ethical values       Response %       .         Answer       Value       No. of response(s)       Response value       Response %         • Excellent       3       27       81       .         • Good       2       20       40       26.67         • Average       1       3       27       81         • Good       2       20       40       26.67         • Average       1       3       27       81         • Average       1       3       27       81         • Average       1       3       20       20.00         • Average       1       3       20.00       20.00         • Feformance       .       .       .       .	and the second se				82.00	
Answer       Value       No. of response(s)       Response value       Response %         • Excellent       3       26       78       52.00         • Good       2       20       40       26.67         • Average       1       4       2.67         Performance						
Answer       Value       No. of response(s)       Response value       Response %         • Excellent       3       26       78       52.00         • Good       2       20       40       26.67         • Average       1       4       2.67         Performance	A STREET					and Mill Stream
• Excellent       3       26       78       52.00         • Good       2       20       40       26.67         • Average       1       4       2.67         • Performance       1       4       2.67         • Question       Inculcation       standard ethical value       standard ethical value         Answer       Value       No. of response(s)       Response value       Response %         • Excellent       3       27       81       54.00         • Good       2       20       40       26.67         • Average       1       3       27       81         • Good       2       20       40       26.67         • Average       1       3       27       81.0         • Average       1       3       2.0       20.0         • Average       1       3       2.0       2.67         • Performance					WARDER DES PRESENTATION	
Image: Good       2       20       40       26.67         Average       1       4       2.67         Performance       1       4       2.67         Question       Inculcation       13.33         Question       No. of response(s)       Response value         Answer       Value       No. of response(s)       Response value         Image: Good       2       20       40       26.67         Image: Good       2       20       40       26.67         Image: Average       1       3       3       2.00         Performance       3       3       2.00         Performance       82.67       82.67						
Average       1       4       2.67         Performance       81.33         Question       Inculcation of social and ethical values         Answer       Value       No. of response(s)       Response value         Excellent       3       27       81         Good       2       20       40       26.67         Average       1       3       3       2.00         Performance       82.67       82.67       10						
Performance     81.33       Question     Inculcation of social and ethical values     Kesponse value     Response %       Answer     Value     No. of response(s)     Response value     Response %       Good     2     20     40     26.67       Average     1     3     3     2.00       Performance     Response value     Response %						
Question       Inculcation of social and ethical values       Response value       Response %         Answer       Value       No. of response(s)       Response value       Response %		1	4	4		
Answer     Value     No. of response(s)     Response value     Response %             Excellent          3         27         81         54.00            Good         2         20         40         26.67            Average         1         3         3         2.00           Performance            Sc.67           Mos.hi	Performance				81.33	
Answer     Value     No. of response(s)     Response value     Response %             Excellent          3         27         81         54.00            Good         2         20         40         26.67            Average         1         3         3         2.00           Performance            Sc.67           Mos.hi						
Answer     Value     No. of response(s)     Response value     Response %             Excellent          3         27         81         54.00            Good         2         20         40         26.67            Average         1         3         3         2.00           Performance            Sc.67           Mos.hi	Question	Inculca	tion of social and ethical	values		
• Excellent         3         27         81         54.00           • Good         2         20         40         26.67           • Average         1         3         3         2.00           Performance         -         82.67         82.67					Response %	
Good 2 20 40 26.67 Average 1 3 3 3 2.00 Performance 82.67					54.00	
Average 1 3 3 3 2.00 Performance 82.67					26.67	
Performance 82.67					200 allege of Pha	Im.
02.01 Moshi 412105				5	82.67	12
Se Mostri Si 412105	Penormance				02.01	13
Si 412105					S Moshi	
					03 412105	
					12 12105	1. El
					*	*/
Moshi Pune					Moshi Pul	ne



#### PES MODERN COLLEGE OF PHARMACY (FOR LADIES)

(NBA Accredited)

Approved by AICTE, New Delhi (F.No.06/07/MS/PHARMA/2004/047, DTE.Mumbai (2/NGC/2004/342) Government of Maharashtra No. TEM/2004(235/04) TE-1, Pharmacy Council of India (32-347/2012-PCI). Permanently affiliated to Savitribai Phule Pune University, ID No. PU/PN/Pharmacy/200/2004



PARENT SOCIETY :- PROGRESSIVE EDUCATION SOCIETY

Current Phasers,	
Ansign         Construction of Student Cource?           Answer         Value         No. of response(s)         Response value         Response Ni.           B Excellent         3         25         5         3.33           B excellent         5         5         3.33           Performance         80.00         80.00         60.00         60.00           Consister         Overal improvement in performance         80.00         60.00         60.00           Consister         3         25         75         60.00         60.00         60.00           Consister         3         25         75         60.00 <td< th=""><th></th></td<>	
Anset:         Value         No. of response(s)         Response value         Response %           God         2         20         40         26.67           Average         1         5         5         3.3           Performance         80.00         80.00           Question         Overall improvement in personse         80.00           Average         1         4         20.00           God         2         21         42         20.01           Answer         Value         No. of response value         Response %         80.87           Ouestion         Creativity related to enviconnextal stutainability         80.87         80.97           Answer         Value         No. of response value         Response %         80.97           Auswer         Value         No. of response value         Response %         82.97           Performance         2         18         3.00         2.00           Ausmage         1         4	ety, Pu
Anset:         Value         No. of response(s)         Response value         Response %           God         2         20         40         26.67           Average         1         5         5         3.3           Performance         80.00         80.00           Question         Overall improvement in personse         80.00           Average         1         4         20.00           God         2         21         42         20.01           Answer         Value         No. of response value         Response %         80.87           Ouestion         Creativity related to enviconnextal stutainability         80.87         80.97           Answer         Value         No. of response value         Response %         80.97           Auswer         Value         No. of response value         Response %         82.97           Performance         2         18         3.00         2.00           Ausmage         1         4	
Anseer         Value         No. of response (s)         Response value         Response %           God         2         2         40         26.75         50.00           Average         1         5         5         3.33         5000           Average         1         5         5         3.33         6000           Outstion         Overall improvement in personal         Response %         6000         6000         6000           Outstion         Overall improvement in personal         75         50.00         6000         6000         6000           Outstion         Overall improvement in personal         75         50.00         6000	
Answer         Value         No. of response (s)         Response value         Response %           God         2         20         40         26.47           Average         1         5         5         3.3           Performance         0         5         5         3.3           Performance         0         0         26.7         80.00           Ouestion         Overall throwenet in persons         75         50.00           Answer         Value         No. of response (s)         Response %         50.00           Godd         2         21         42         20.01         000           Ouestion         Cospil-try related to environmental sublindbilly         80.07         000         000           Ouestion         Cospil-try related to environmental sublindbilly         80.07         000         000           Answer         Value         No. of response (s)         Response %         80.07         000           Cospil-try related to environmental sublindbilly         82.57         82.57         000         000         000         000         000         000         2         18         26.7         82.57         000         000         000         000	
<ul> <li>Excellent</li> <li>3</li> <li>25</li> <li>30</li> <li>40</li> <li>333</li> <li>333</li> <li>Bo.00</li> </ul> <ul> <li>Question</li> <li>Question to response/(a)</li> <li>Response value</li> <li>Resp</li></ul>	
Good         2         20         40         267           Nverage         1         5         5         3.33         000           Ouestion         Overall improvement in persons         Response value         Response value         Response value         Response value         Response value           Good         2         21         42         25.00         Control (Control (Contro	
Average Performance         1         5         5         3.33 b0.00           Question Answer         Volue Value Construct         No. of response() Construct         Response value Fesponse Value Construct         Response Value Construct         Construct         Construct           Average         1         4         26         20.00         Construct         Co	
Performance         90.00           Cuession         Overall Improvement in personal Answer         No. of response(s)         Response value         Response v	
Ouestion         Overall improvement in personal         Response value         Response %         Good         Contragonal         Response value         Response %         Good         Contragonal         Contragonal         Response value         Response %         Contragonal         Contragonal         Contragonal         Contragonal         Response value         Response %         Contragonal	
AnswerValueNo. of response(s)Response ValueResponse ValueResponse Value $\bullet$ Excellent3257550.00 $\bullet$ verage142.67PerformanceValueNo. of response(s)Response Value $\bullet$ Excellent3288456.00 $\bullet$ Excellent3288456.00 $\bullet$ Excellent3288456.00 $\bullet$ Castive1362.67 $\bullet$ Verage132884.00 $\bullet$ Verage132.67 $\bullet$ Verage142.67 $\bullet$ Verage142.67 $\bullet$ Response valueResponse Value $\bullet$ Scoll219 $\bullet$ Scoll32.53 $\bullet$ Average142.67 $\bullet$ Average142.67 $\bullet$ Average142.67 $\bullet$ Average142.67 $\bullet$ Average142.67 $\bullet$ Average142.67 $\bullet$ Average122.00CuestionOverall memeritand execution structures the structure st	
AnswerValueNo. of response(s)Response ValueResponse ValueResponse Value $\bullet$ Excellent3257550.00 $\bullet$ verage142.67PerformanceValueNo. of response(s)Response Value $\bullet$ Excellent3288456.00 $\bullet$ Excellent3288456.00 $\bullet$ Excellent3288456.00 $\bullet$ Castive1362.67 $\bullet$ Verage132884.00 $\bullet$ Verage132.67 $\bullet$ Verage142.67 $\bullet$ Verage142.67 $\bullet$ Response valueResponse Value $\bullet$ Scoll219 $\bullet$ Scoll32.53 $\bullet$ Average142.67 $\bullet$ Average142.67 $\bullet$ Average142.67 $\bullet$ Average142.67 $\bullet$ Average142.67 $\bullet$ Average142.67 $\bullet$ Average122.00CuestionOverall memeritand execution structures the structure st	
NatureNatu	
Cooline       2       21       42       28.00         Average       1       4       2.67       80.67         Performance       80.67       80.67       80.67         Cuestion       Creativity related to environmental statutability       Response value       Response value         Answer       Value       No. of response(s)       84       56.00         Good       2       18       36       2.67         Performance       2       18       2.67         Performance       82.67       84       56.00         Cuestion       Cresponse(s)       Response value       Response value         Performance       82.67       82.67         Performance       1       4       2.67         Good       2       19       38       25.33         Average       1       4       2.67         Good       2       19       38       25.33         Average       1       4       2.67         Response Value       Response Value       Response Value         Average       1       4       2.67         Good       2       2       2.61         Good	
Accord         A         A         2.57           Performance         80.67           Ouestion         Creativity related to environmental sustainability           Answer         Value         No. of response(s)         Response %           B. Good         2         18         36         24.00           B. Average         1         4         2.67         Coole           Performance         1         4         2.67         Coole           Performance         1         4         2.67         Coole           Performance         27         81         2.67         Coole           Answer         Value         No. of response(s)         Response %         Response %           Accellent         3         27         81         55.00           Average         1         4         2.67         Coole         Coole           Average         3         27         81         55.00         Coole         Coole <t< td=""><td></td></t<>	
Performance 90.67   Question Creativity related to environmental sustainability   Answer Value   No. of response(s) Response value   B4 56.00   Good 2   Good 2   Iscalient 3   28 84   56.00   Good 2   Iscalient 3   Arwarge 1   Arwarge 2   1 4   2.67   Performance <td></td>	
Parameter       Creativity related to environmental sustainability         Answer       Value       No. of response(s)       Response value       Response %         © Excellent       3       28       84       56.00         © God       2       18       36       24.00         © Average       1       4       2.67         Performance       Excellent       3       27       81       56.00         * Excellent       3       27       81       56.03       66.00         * Average       1       4       2.67       82.00       82.00         Outeston       Overall manufaction skill       Response value       Response %       82.00       82.00         Queston       Overall manufaction of events by students representative       Response %       82.00       84       96.00       86.00       96.00       96.00       96.00       96.00       96.00       96.00       96.00       96.00       96.00 <th< td=""><td></td></th<>	
AnswerValueNo. of response(s)Response ValueResponse ValueResponse Value $\square$ Excellent3288456.00 $\square$ Good2183624.00 $\square$ Average142.67Performance $=$ $=$ 82.67 $\square$ escellent3278154.00 $\square$ SongerNo. of response(s)Response ValueResponse Value $\square$ SongerNo. of response(s)Response ValueResponse Value $\square$ Songer142.533 $\square$ Average142.67Performance219382.533 $\square$ Average142.67Performance $=$ 82.00 $\square$ Good21980.00 $\square$ Average142.67 $\square$ Response ValueResponse Value $\square$ Response ValueResponse Value $\square$ Response Value8.00 $\square$ Average14 $\square$ Songer ValueSonger Value $\square$ AnswerValueNo. of response(s) $\square$ Response Value65.00 $\square$ Good22 $\square$ Average12 $\square$ Average1 $\square$ Average1 $\square$ Average1 $\square$ Average2 $\square$ Response Value56.00 $\square$ Average1 $\square$ Average1 $\square$ Average1 $\square$ Average1 $\square$ Average1 $\square$ Average </td <td></td>	
AnswerValueNo. of response(s)Response valueResponse % $\bullet$ Excellent3288456.00 $\bullet$ Good2183624.00 $\bullet$ Average1442.67PerformanceEnhautter82.67VestionResponse valueResponse % $\bullet$ Scellent32781 $\bullet$ Scellent32781 $\bullet$ Good21938 $\bullet$ Average142.67Performance21938 $\bullet$ Scellent32781 $\bullet$ Average142.53 $\bullet$ Average142.67Performance21938 $\bullet$ Scellent32.7 $\bullet$ Response valueResponse % $\bullet$ Scellent32.7 $\bullet$ Average14. $\bullet$ Average1 $\bullet$ Average3 $\bullet$ Average1 $\bullet$ Average1 $\bullet$ Average1 $\bullet$ Average1 $\bullet$ Average2 $\bullet$ Scellent3 $\bullet$ Average1 $\bullet$ Average1 $\bullet$ Average1 $\bullet$ Average2 $\bullet$ Scellent3 $\bullet$ Average2 $\bullet$ Average2 $\bullet$ Average2 $\bullet$ Average3 $\bullet$ Average1 $\bullet$ Average2 $\bullet$ Average2 $\bullet$ Average2 <td></td>	
Rescellent       3       28       84       56.00         Good       2       18       36       24.00         Avarage       1       4       2.67         Performance       -       82.67         Image: Second Control Conte	
Good2183624.00Average142.67PerformanceEnhanceResponse (s)Response (s)Response (s)QuestionEnhanceS28154.00Good2193825.33Good2193825.33Average142.67QuestionOverall mement and execution of the system of the	
Average Performance142.67Response82.67Response82.67Response82.67Response82.67Response81AnswerValue Response(s)Response value81Good21442.67Response	
Performance     82.67       Performance     Enhance====================================	
Perchange       Enhancement of communication skill         Answer       Value       No. of response(s)       Response value       Response %                Excellent             3             27             81             54.00               Good             2             19             38             25.33               etromance               Performance               Cuestion             Overall management and execution of events by students representative               Answer             Value             No. of response(s)             Response value             Response %               Excellent             3             28             84             56.00               Good             2             20             40             26.67               Average             1             2             20             20             20               Maine             40             20               Average             1               Average             1               Average             1               Average             1              Average             1              Average             1              Average             1              Average             1             2             2	
AnswerValueNo. of response(s)Response valueResponse %	
Mature       3       27       81       54.00         Good       2       19       38       25.33         Average       1       4       4       2.67         Performance	
Good       2       19       38       25.33         Average       1       4       2.67         Performance       82.00       82.00         Question       Overall management and execution of events by students representative       82.00         Answer       Value       No. of response(s)       Response Value         Excellent       3       28       84         Good       2       20       40         Average       1       2       2         Average       1       2       2	
Average       1       4       2.67         Performance       82.00         Question       Overall management and execution of events by students representative         Answer       Value       No. of response(s)       Response value       Response %         Excellent       3       2.8       84       56.00         Good       2       2.0       40       26.67         Average       1       2       2       1.33	
Question     Overall management and execution of events by students representative       Answer     Value     No. of response(s)     Response value       Excellent     3     28     84     56.00       Good     2     20     40     26.67       Average     1     2     2     1.33	
Question       Overall management and execution of events by students representative         Answer       Value       No. of response(s)       Response value       Response %            Excellent        3         28        84        56.00             Good         2         2         20	
Answer         Value         No. of response(s)         Response value         Response %                Excellent          3         28         84         56.00                Good          2         20         40         26.67                Average          1         2         2         1.33	
• Excellent         3         28         84         56.00           • Good         2         20         40         26.67           • Average         1         2         2         1.33	
Good         2         20         40         26.67           Average         1         2         2         1.33	
Average 1 2 2 1.33	
Performance 84.00	
Achieved Scope for improvement	
STATISTICS STATISTICS STATISTICS	
Achieved 82.12   Scope for improvement 17.88	
Remark	

Enter remark for this feedback.



17

#### PES MODERN COLLEGE OF PHARMACY (FOR LADIES)

#### (NBA Accredited)

Approved by AICTE, New Delhi (F.No.06/07/MS/PHARMA/2004/047, DTE.Mumbai (2/NGC/2004/342) Gov remment of Maharashtra No. TEM/2004(235/04) TE-1, Pharmacy Council of India (32-347/2012-PCI). Permanently affiliated to Savitribai Phule Pune University, ID No. PU/PN/Pharmacy/200/2004



Prof. Dr. S. N. Dhole M. Pharm., Ph. D. Principal

Prof. Dr. G. R. Ekbote, (M.S., M.N.A.M.S.) Chairman, Business Council P.E. Society, Pune



PES Modern College of Pharmacy (for Ladies), Moshi

Feedback Analysis

Title : Sport Feedback

Academic Year : 2022-23 Class : Forth Semester [ B. Pharmacy ] Details : Activity

Total number of response(s) : 61 / 128

Question	Sports in	frastructure and facilities		
Answer	Value	No. of response(s)	Response value	Response %
Excellent	3	16	48	26.23
Good	2	39	78	42.62
Poor	2	6	12	6.56
Performance				75.41
Question	Conduc	tion and motivation for sp	orts facilities.	
Inswer	Value	No. of response(s)	Response value	Response %
Excellent	3	15	45	24.59
Good	2	41	82	44.81
Poor	2	5	10	5.46
Performance				74.86
			de contribu	
Question		tion of team spirit and lea	Response value	Response %
Answer	Value	No. of response(s)		29.51
Excellent	3	18	54	41.53
Good	2	38	76	5.46
Poor	2	5	10	76.50
Performance				76.50
Question	Overa	Il personality developmen		
Answer	Value	No. of response(s)	Response value	Response %
Excellent	3	14	42	22.95
Good	2	41	82	44.81
		6	12	6.56
Poor	2	0		





Achieved 75.27 | Scope for improvement 24.73

Remark

Enter remark for this feedback



Achieved 100.00 | Scope for improvement 0.00



# PES MODERN COLLEGE OF PHARMACY (FOR LADIES)

#### (NBA Accredited)

Approved by AICTE, New Delhi (F.No.06/07/MS/PHARMA/2004/047, DTE.Mumbai (2/NGC/2004/342) Government of Maharashtra No. TEM/2004(235/04) TE-1, Pharmacy Council of India (32-347/2012-PCI). Permanently affiliated to Savitribai Phule Pune University, ID No. PU/PN/Pharmacy/200/2004

PARENT SOCIETY :- PROGRESSIVE EDUCATION SOCIETY

Prof. Dr. S. N. Dhole M. Pharm., Ph. D. Principal

(

Performance

Neutral

Disagree

Performance

2

1

0

Prof. Dr. G. R. Ekbote, (M.S., M.N.A.M.S.) Chairman, Business Council P.E. Society, Pune



PES Modern College of Pharmacy (for Ladies), Moshi

Feedback Analysis

Title : Safety Audit Academic Year : 2022-23 Class : Eight Semester [ B. Pharmacy ] Details : Activity

Total number of response(s) : 41 / 116

Question	How sa	fe do you generally feel o	n campus?	
Answer	Value	No. of response(s)	Response value	Response %
Very safe	4	37	148	90.24
Safe	3	4	12 .	7.32
Neutral	2	0	0	0.00
Unsafe	1	0	0	0.00
Performance				97.56

How would you rate the visibility and accessibility of security measures on campus (e.g., surveillance cameras, emergency call numbers, complaint boxes, faculty, Question mentors)?

Answer	Value	No. of response(s)	Respo	nse value	Response %	
Excellent	4	25	100		60.98	
Good	3	16	48	1 11	29.27	
Average	2	0	0	141	- 0.00	
Poor	1	0	0		0.00	
Performance					90.24	
1 onginional					* THEOREM	

Question	How well-informed do you feel about campus safety procedures, emergency protocols, and available resources?					
Answer	Value	No. of response(s)	Response value	Response %		
Very Well-	4	29	116	70.73		
Well-Informed	3	12	36	21.95		
Neutral	2	0	0	0.00		
Not Very Well- Informed	1	0	0	0.00		
Defermance				92.68		

Question	Do you feel there is an effective system in place for students to provide feedback on safety concerns?						
Answer	Value	No. of response(s)	Response value	Response %			
Yes, very effective	4	30	120	73.17			
Yes, somewhat effective	3	11	33	20.12			
Neutral	2	0	0	0.00			
No, not very effective	1	0	0	0.00			
Performance				93.29			

Do you believe campus buildings have secure access points to prevent Question unauthorized entry? No. of response(s) Response value Response % Value Answer 112 Strongly 4 28 Agree 36 Agree 3 12

2

0

68.29	allege of Pharma
21.95	S
1.22	8 Moshi
0.00	412105
91.46	12100
	* Moshi Pun













PES MODERN COLLEGE OF PHARMACY (FOR LADIES)

(NBA Accredited)


Approved by AICTE, New Delhi (F.No.06/07/MS/PHARMA/2004/047, DTE.Mumbai (2/NGC/2004/342) Government of Maharashtra No. TEM/2004(235/04) TE-1, Pharmacy Council of India (32-347/2012-PCI). Permanently affiliated to Savitribai Phule Pune University, ID No. PU/PN/Pharmacy/200/2004



Prof. Dr. S. N. Dhole M. Pharm., Ph. D. Principal

PARENT SOCIETY :- PROGRESSIVE EDUCATION SOCIETY

Prof. Dr. G. R. Ekbote, (M.S., M.N.A.M.S.) Chairman, Business Council P.E. Society, Pune






#### PES MODERN COLLEGE OF PHARMACY (FOR LADIES)

#### (NBA Accredited)

Approved by AICTE, New Delhi (F.No.06/07/MS/PHARMA/2004/047, DTE.Mumbai (2/NGC/2004/342) Gov remment of Maharashtra No. TEM/2004(235/04) TE-1, Pharmacy Council of India (32-347/2012-PCI). Permanently affiliated to Savitribai Phule Pune University, ID No. PU/PN/Pharmacy/200/2004





(

Prof. Dr. G. R. Ekbote, (M.S., M.N.A.M.S.) Chairman, Business Council P.E. Society, Pune



PES Modern College of Pharmacy (for Ladies), Moshi

Feedback Analysis

### Title : INDUCTION PROGRAMME 2022-23

Academic Year : 2022-23 Class : First Semester [ B. Pharmacy ] Details : Activity

Total number of response(s) : 86 / 111

Question	Presenta	ation content		
Answer	Value	No. of response(s)	Response value	Response %
Excellent	5	25	125	29.07
Very Good	4	41	164	38.14
6 Good	3	17	51	11.86
Average	2	2	4	0.93
Poor	1	1	1	0.23
Performance				80.23
Question	Overall	arrangement of event		
Answer	Value	No. of response(s)	Response value	Response %
Excellent	5	28	140	32.56
Very Good	4	29	116	26.98
Good	3	25	75	17.44
Average	2	2	4	0.93
Poor	1	2	2	0.47
Performance				78.37
1 chloring los				
			and and a start	St.
Question	Benefit	s to students	- Control of	
Answer	Value	No. of response(s)	Response value	Response %
Excellent	5	31	155	36.05
Very Good	4	25	100	23.26
Good	3	25	75	17.44
Average	2	5	10	2.33
Poor	1	0	0	0.00
Performance				79.07
Question	Over	all arrangement of event		
Answer	Value	No. of response(s)	Response value	Response
Excellent	5	25	125	29.07
Very Good	4	29	116	26.98
Cood	3	27	81	18.84
Satisfactory	2	4	8	1.86
			1	0.23
Poor	1	1	and the second s	

Question	Activity planning and execution					
Answer	Value	No. of response(s)	Response value			
Excellent	3	40	120			
Good	2	41	82			
Average	1	5	5			
Performance						











oshi Pu

Response %

46.51

31.78 1.94

80.23



#### PES MODERN COLLEGE OF PHARMACY (FOR LADIES)

#### (NBA Accredited)

Approved by AICTE, New Delhi (F.No.06/07/MS/PHARMA/2004/047, DTE.Mumbai (2/NGC/2004/342) Gov remment of Maharashtra No. TEM/2004(235/04) TE-1, Pharmacy Council of India (32-347/2012-PCI). Permanently affiliated to Savitribai Phule Pune University, ID No. PU/PN/Pharmacy/200/2004



Prof. Dr. S. N. Dhole M. Pharm., Ph. D. Principal

PARENT SOCIETY :- PROGRESSIVE EDUCATION SOCIETY

Prof. Dr. G. R. Ekbote, (M.S., M.N.A.M.S.) Chairman, Business Council P.E. Society, Pune and y Application of modern tools Question Response % Response value No, of response(s) Answer Value 39.53 Excellent 3 34 102 98 37.98 49 Good 2 1.16 3 Average 3 78.68 Performance Verbal and nonverbal communication skills Question Response % Response value Value No. of response(s) Answei 41.86 Excellent 36 108 3 92 35.66 46 Good 2 1.55 🍈 Average 4 4 79.07 Performance Promotion of thinking and correlation abilities Question Response % Value No. of response(s) Response value Answer 32.56 3 28 84 Excellent 40.31 104 Good 2 52 2.33 Average 6 6 75.19 Performance Question Social and Ethical values Response % Value No. of response(s) Response value Answer 38 114 44.19 Excellent 3 92 35.66 Good 2 46 0.78 2 2 Average 1 80.62 Performance Question Improvement in pharmacy knowledge Response % No. of response(s) Response value Value Answer 138 53.49 46 Excellent 3 30.23 78 2 39 Good 0.39 1 Average 84.11 Performance Contribution of Student Council Question Response % Value No. of response(s) Response value Answer 105 40.70 35 Best 3 26.36 68 Better 2 34 17 17 6.59 Good 1 73.64 Performance Prior to event, how much of the information that you needed did you get? Question Response % Value No. of response(s) Response value Answer 105 24.42 21 All information 5 45.58 196 Most of information 49 4 977 42 14 Some information 3 0.93 2 4 🔮 Little 2 0.00 Q 0 None 1 80.70 Performance of Phane loshi 412105 Voshi Pun



PES MODERN COLLEGE OF PHARMACY (FOR LADIES)

(NBA Accredited)


Approved by AICTE, New Delhi (F.No.06/07/MS/PHARMA/2004/047, DTE.Mumbai (2/NGC/2004/342) Government of Maharashtra No. TEM/2004(235/04) TE-1, Pharmacy Council of India (32-347/2012-PCI). Permanently affiliated to Savitribai Phule Pune University, ID No. PU/PN/Pharmacy/200/2004



Prof. Dr. S. N. Dhole M. Pharm., Ph. D. Principal

PARENT SOCIETY :- PROGRESSIVE EDUCATION SOCIETY

Prof. Dr. G. R. Ekbote, (M.S., M.N.A.M.S.) Chairman, Business Council P.E. Society, Pune



Remark

(

(

Enter remark for this feedback.





#### PES MODERN COLLEGE OF PHARMACY (FOR LADIES)

#### (NBA Accredited)

Approved by AICTE, New Delhi (F.No.06/07/MS/PHARMA/2004/047, DTE.Mumbai (2/NGC/2004/342) Gov remment of Maharashtra No. TEM/2004(235/04) TE-1, Pharmacy Council of India (32-347/2012-PCI). Permanently affiliated to Savitribai Phule Pune University, ID No. PU/PN/Pharmacy/200/2004

PARENT SOCIETY :- PROGRESSIVE EDUCATION SOCIETY

Prof. Dr. S. N. Dhole M. Pharm., Ph. D. Principal



(M.S., M.N.A.M.S.) Chairman, Business Council P.E. Society, Pune



## PES Modern College of Pharmacy (for Ladies), Moshi

#### Feedback Analysis

Title : Project feedback Academic Year : 2022-23


Class : Eight Semester [ B. Pharmacy ] Details : Cosmetic Science-VST - Practical | Elective ( Prof Dr. Vrushali Tambe )

#### Total number of response(s) : 5 / 5

	Whether	tonic selected for project wa	as interesting relevant & of	your choice?
	Value	No. of response(s)	Response value	Response %
	5	5	25	100.00
	0	0	0	0.00
No rformance	0	Ŭ,		100.00
normance				
estion	Hav	e you accomplished the time	eline of the project ?	
swer	Valu	e No. of response(s)	Response value	Response %
Yes	5	4	20	80.00
No	0	1	0	0.00
erformance				80.00
			Z	
uestion	The pro	ject topic selected was having	ng any environmental or so	cial relevance?
nswer	Value	No. of response(s)	Response value	Response %
Yes	5	4	20 3 1 13	80.00
No	0	1	0 10 10 10 10 10 10 10 10 10 10 10 10 10	0:00
erformance				80.00
				1.37
	140	er the project work included	use of advanced method &	technologies?
uestion			Response value	Response %
nswer	Value	No. of response(s) 5	25	100.00
Ves	5 0	5	0	0.00
No	0	and spectrum.	a Martine Sto	100.00
Performance				
Question	Whether you to g	the project completion help et placed?	ed to boost your leadership	
Answer	Value	No. of response(s)	Response value	Response %
			25	100.00
🛡 Yes	5	5		
	5 0	5 0	25 0	0.00 .
Ves No Performance	0			0.00 - 100.00
No	0			
No Performance	0	0	0	100.00
No Performance Question	0	0 9 you followed all the ethical	0	100.00
No Performance Question Answer	0 Have Value	0 a you followed all the ethical a No. of response(s)	0 guidelines during project cr	100.00 ompletion?
No Performance Question Answer Yes	0 Have Value 5	0 e you followed all the ethical a No. of response(s) 5	0 guidelines during project of Response value	100.00 ompletion? Response %
No Performance Question Answer Yes No	0 Have Value 5 0	0 a you followed all the ethical a No. of response(s)	0 guidelines during project of Response value 25	100.00 ompletion? Response % 100.00
No erformance Question Inswer Ves No	0 Have Value 5 0	0 e you followed all the ethical a No. of response(s) 5	0 guidelines during project of Response value 25	100.00 ompletion? Response % 100.00 0.00
No erformance Question Answer Yes No Performance	0 Have Value 5 0	0 e you followed all the ethical a No. of response(s) 5 0	0 guidelines during project cr Response value 25 0	100.00 ompletion? Response % 100.00 0.00
No Performance Question Answer Yes No Performance Question	0 Have Valu 5 0 2	0 e you followed all the ethical a No. of response(s) 5 0 Vill this help you to crack the	0 guidelines during project of Response value 25 0	100.00 pmpletion? Response % 100.00 0.00 100.00
No Performance Question Answer Yes No Performance Question Answer	0 Have Value 5 0 9	0 e you followed all the ethical a No. of response(s) 5 0 Vill this help you to crack the falue No. of response(s)	0 guidelines during project of Response value 25 0 e interview? Response value	100.00 pmpletion? Response % 100.00 0.00 100.00
No Performance Question Answer Yes No Performance Question Answer Yes	0 Have Value 5 0 9 V V 5	0 e you followed all the ethical a No. of response(s) 5 0 Vill this help you to crack the falue No. of response(s) 5 4	0 guidelines during project of Response value 25 0 e interview? Response value 20	100.00 pmpletion? Response % 100.00 0.00 100.00 Response % 80.00
No Performance Question Answer Yes No Performance Question Answer Yes No	0 Have Value 5 0 9 V V 5 0 0 V V 5 0 0	0 e you followed all the ethical a No. of response(s) 5 0 Vill this help you to crack the falue No. of response(s) 5 4	0 guidelines during project of Response value 25 0 e interview? Response value	100.00 smpletion? Response % 100.00 0.00 100.00 Response % 80.00 0.00
No Performance Question Answer Yes No Performance Question Answer Yes	0 Have Value 5 0 9 V V 5 0 0 V V 5 0 0	0 e you followed all the ethical a No. of response(s) 5 0 Vill this help you to crack the falue No. of response(s) 5 4	0 guidelines during project of Response value 25 0 e interview? Response value 20	100.00 pmpletion? Response % 100.00 0.00 100.00 Response % 80.00
No Performance Question Answer Yes No Performance Question Answer Yes No	0 Have Value 5 0 9 V V 5 0 0 V V 5 0 0	0 e you followed all the ethical a No. of response(s) 5 0 Vill this help you to crack the falue No. of response(s) 5 4	0 guidelines during project of Response value 25 0 e interview? Response value 20	100.00 smpletion? Response % 100.00 0.00 100.00 Response % 80.00 0.00
No Performance Question Answer Yes No Performance Question Answer Yes No	0 Have Value 5 0 9 V V 5 0 0 V V 5 0 0	0 e you followed all the ethical a No. of response(s) 5 0 Vill this help you to crack the falue No. of response(s) 5 4	0 guidelines during project of Response value 25 0 e interview? Response value 20	100.00 smpletion? Response % 100.00 0.00 100.00 Response % 80.00 0.00
No Performance Question Answer Yes No Performance Question Answer Yes No	0 Have Value 5 0 9 V V 5 0 0 V V 5 0 0	0 e you followed all the ethical a No. of response(s) 5 0 Vill this help you to crack the falue No. of response(s) 5 4	0 guidelines during project of Response value 25 0 e interview? Response value 20	100.00 smpletion? Response % 100.00 0.00 100.00 Response % 80.00 0.00
No erformance uestion hswer Yes No erformance uestion hswer Yes No	0 Have Value 5 0 9 V V 5 0 0 V V 5 0 0	0 e you followed all the ethical a No. of response(s) 5 0 Vill this help you to crack the falue No. of response(s) 5 4	0 guidelines during project of Response value 25 0 e interview? Response value 20	100.00 smpletion? Response % 100.00 0.00 100.00 Response % 80.00 0.00



# PES MODERN COLLEGE OF PHARMACY (NBA Accredited) (FOR LADIES) Approved by AICTE, New Delhi (F.No.06/07/MS/PHARMA/2004/047, DTE.Mumbai (2/NGC/2004/342) (FOR LADIES) Sovernment of Maharashtra No. TEM/2004(235/04) TE-1, Pharmacy Council of india (32-347/2012-PCI), Permanently affiliated to Savitribai Phule Pune University, ID No. PU/PN/Pharmacy/200/2004 Prof. Dr. G. R. F. Phole Prof. Dr. G. R. F.



Poor

(

Bad

Performance

Remark

Enter remark for this feedback

2 0

0

Prof. Dr. G. R. Ekbote, (M.S., M.N.A.M.S.) Chairman, Business Council P.E. Society, Pune

14				
Question	Have ye	ou received adequate guid	dance and facilities for pro	jecl?
Answer	Value	No. of response(s)	Response value	Response %
Yes	5	5	25	100.00
No .	0	0	0	0.00
Performance				100.00
Question	Has th	ne research attitude devel	oped?	
Answer	Value	No. of response(s)	Response value	Response %
Yes	5	5	25	100.00
💮 No	0	0	0	0.00
Performance				100.00
Question	Whether pro		n for individual performanc	e in group during
Answer		lo. of response(s)	Response value	Response %
Yes	5 5		25	100.00
No	0 0		0	0.00
Performance	0		and the second second	100.00
Question	Wheth	er course outcome or obje	ectives were properly state	d?
Answer	Value	No. of response(s)	Response value	Response %
A Yes	5	5	25	100.00
No	0	0	0	0.00
Performance				100.00
Question	Overa	all rating for project?		
Answer	Value	No. of response(s)	Response value	Response %
Excellent	5	1	5	20.00
Very good	4	3	12	48.00
Good	3	1	3	12.00

0

0

0.00

0.00

Achieved 93.33 | Scope for improvement 6.67

of Pharm

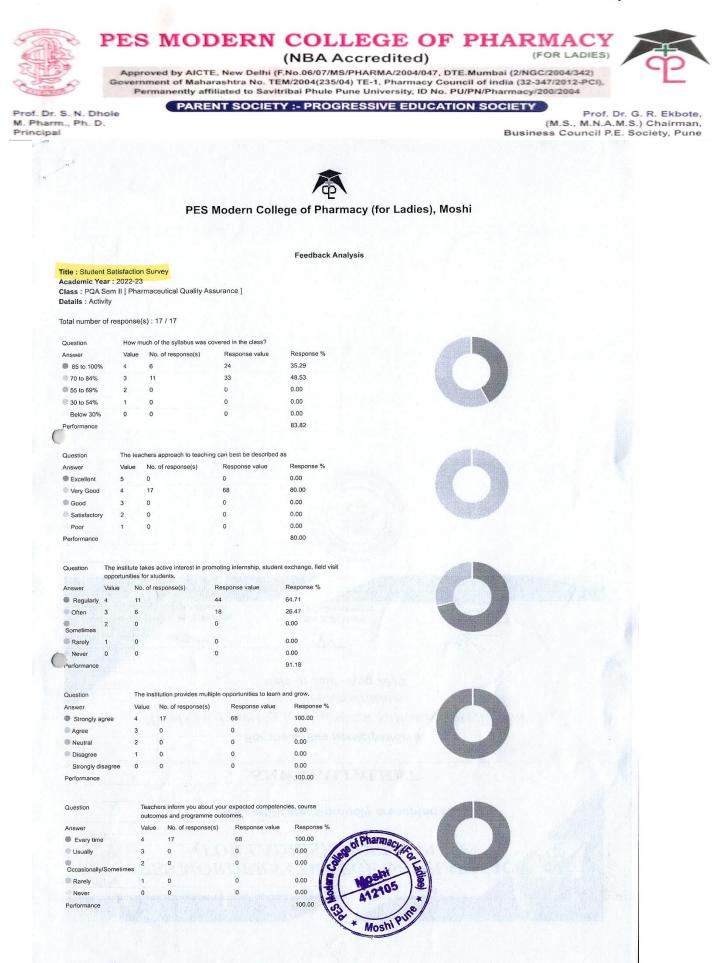
loshi

412105

Moshi Pur

S

OUP





.

#### PES MODERN COLLEGE OF PHARMACY (FOR LADIES)

#### (NBA Accredited)

Approved by AICTE, New Delhi (F.No.06/07/MS/PHARMA/2004/047, DTE.Mumbai (2/NGC/2004/342) Government of Maharashtra No. TEM/2004(235/04) TE-1, Pharmacy Council of India (32-347/2012-PCI). Permanently affiliated to Savitribai Phule Pune University, ID No. PU/PN/Pharmacy/200/2004



Prof. Dr. S. N. Dhole M. Pharm., Ph. D. Principal

Question

PARENT SOCIETY :- PROGRESSIVE EDUCATION SOCIETY

Question The teachers illustrate the concepts through examples and applications No. of response(s) Response value Response % Answer Value Every time 4 6 24 35.29 Usually 33 48.53 3 11 0 Occasionally/Sometimes 2 0 0.00 Rarely 0 0 0.00 1 Never 0.00 0 0 0 Performance 83.82

The teachers identify your strengths and encourage you with providing right level of

	challenges.								
Answer	Value	No. of response(s)	Response value	Response %					
Fully	4	6	24	35.29					
Reasonably	3	11	33	48.53					
Partially	2	0	0	0.00					
Slightly	1	0	0	0.00					
Unable to	0	0	0	0.00					
Performance				83.82					

Question The teachers identify your strengths and encourage you with providing right level of challenges.

Answer	Value	No. of response(s)	Response value	Response %	
Fully	4	17	68	100.00	
Reasonably	3	0	0	0.00	
Partially	2	0	0	0.00	
Slightly	1	0	0	0.00	
Unable to	0	0	0	0.00	
Performance				100.00	

Question	The tea	achers approach to teachi	ng can best be described	as
Answer	Value	No. of response(s)	Response value	Response %
Excellent	5	6	30	35.29
Very Good	4	0	0	0.00
Good Good	3	11	33	38.82
Satisfactory	2	0	0	0.00
Poor	1	0	0	0.00
Performance				74.12

Question The teachers identify your strengths and encourage you with providing right level of challenges. Answer Value No. of response(s) Response value Response % 35.29

Fully	4	6	24
Reasonably	3	11	33
Partially	2	0	0
Slightly	1	0	0
Unable to	0	0	0
Performance			



48.53 0.00 0.00 0.00 83.82














Yes/No

R Le

Signature of parents



PES MODERN COLLEGE OF PHARMACY (FOR LADIES)

(NBA Accredited)

Approved by AICTE, New Delhi (F.No.06/07/MS/PHARMA/2004/047, DTE.Mumbai (2/NGC/2004/342) ernment of Maharashtra No. TEM/2004(235/04) TE-1, Pharmacy Council of india (32-347/2012-PCI). Permanently affiliated to Savitribai Phule Pune University, ID No. PU/PN/Pharmacy/200/2004



of. Dr. S. N. Dhole M. Pharm., Ph. D. Principal

ARENT SOCIETY :- PROGRESSIVE EDUCATION

Prof. Dr. G. R. Ekbote, (M.S., M.N.A.M.S.) Chairman, Business Council P.E. Society, Pune

### PES MODERN COLLEGE OF PHARMACY (FOR LADIES), MOSHI, PUNE

#### PARENT MEET 2022-23

Date 15/10/2022

### **FEEDBACK FORM**

- \* Name of Students: \9400 Selpel Class: SY B Pharmacy
- Mobile no. 7972581460 email Id: truptisakpal 355 @ 2mail. com
- \* Name of Parents: Sullie Baban Sakpal Occupation: Service
- \* Mobile no. 7720927571. email Id: SSAKPAL2308 @ gmal!

We are request to fill this form, please use this mark  $(\checkmark)$  for better evaluation

Sr.No	Particulars	Excellent	Good	Average	Poor
- 1.	Quality of education	V			
2.	Infrastructure and Facilities	V		nelog ilde	the second
3.	Student Section/ Scholarship	V			
4.	Exam and Result	V			
5.	Training and Placement Cell, Carrier Guidance	$\checkmark$			
6.	Extracurricular and Co-curricular activities	~	· ·		

### Following points were discussed during meeting

- 1. Student academic Strengths, weaknesses and academic progress:
  - 2. student behaviour/ social skills:
  - Yes/No 3. Parent question and concern: ..... Clarified......
  - 4. Students Goals and plan: ...... Clarified
  - 5. Add on contents to be delivered to students: Carles prospectus ared with students GPAT (syllabus and efforts) to be
  - 6. Other Suggestions/ any ideas for improvement: ... Opport uneties affer y may be discussed in detail wells dents.



30